

## **KEY BENEFITS**

- The same heavy duty Lock-Out-Relay for the demanding requirements of utility industry protection schemes
- Provides instant local (visual) LED display and remote SCADA coil monitoring
- LED indication of existing fault signal
- Saves panel space by having indicating lights directly on the switch
- Reduces installation time and cost

## **FEATURES**

- Maintains the same orange/black mechanical flag to indicate a trip
- 125 VDC includes 48V-125V ranges
- One or two LEDs available replaceable from the front of the panel
- UL and cUL recognized

### ORDER INFORMATION

To order a Series 95 LOR with a lighted LED escutcheon plate simply add "C" for coil monitoring and the desired colored LEDs (two) followed by the required voltage ratings to an existing Series 95 LOR part number. Note AC control is not available. LOR coil & LED voltage must be the same.

24

125

A - Amber 24VDC B - Blue 48-125V DC

G - Green R - Red

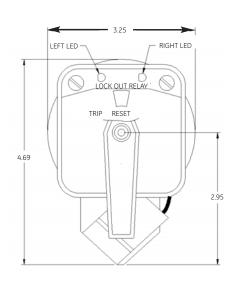
W- White

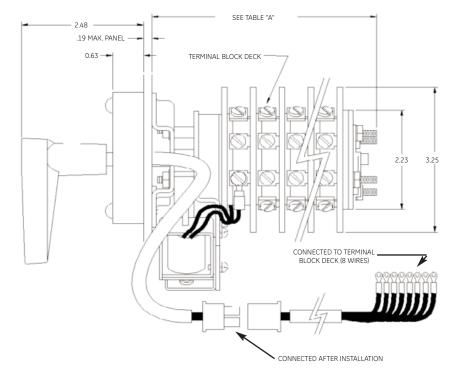
Example: 9578XXX-CGR24 is a coil monitoring 2- LED lighted escutcheon plate green on the left, and red on the right. Please consult the factory for special configurations

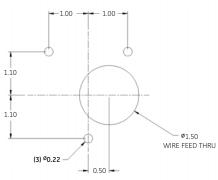
## **OPERATION**

When the handle is turned to the reset position, the flag is black and the left LED is "ON". This light indicates there is continuity through the LOR trip coil and the LOR is ready to respond to a trip signal. Should the LOR coil fail the left LED turns "OFF" and the internal solid state contact between TB1 and TB8 closes for remote indication. When the LOR trips the local indicator flag changes to orange, the left LED turns "OFF", the internal solid state contact between TB1 and TB8 closes, and the right LED turns "ON" and stays on provided the external trip signal (S1) remains closed. This feature serves as a warning that a fault or trip signal is still present and that the LOR should not be reset. Note if the external "S1" contact does not remain closed, the right LED will not stay "ON".









PANEL DRILLING (FRONT VIEW)

iru #	BY OTHERS	+ o o -
EXTERNAL RELAY TRIP CONTACT  BY OTHERS	BLUE JUMPER  G  C  LOR CONTROL  DECK  TRIP D  COIL	WHITE  BLACK  BLUE  VELLOW  TB3  TERMINAL BLOCK DECK  TB4  ORANGE  ORANGE  ORANGE  ORANGE  ORANGE  JUMPER
	JUMPER	

TYPICAL WIRING DIAGRAM

DEPTH BEHIND PANEL NUMBER OF **DEPTH INCHES DECKS** "D" 3.70 4.20 3 5.20 4 5.65 5 6.20 6 7.54 8.17 8 8.80 9 9.43 10 10.06

TABLE "A"

North America / Worldwide

Toll Free + 1-800-547-8629 (NA Only) Tel: + 1-905-294-6222 Fax: +1-905-201-2098 email: gemultilin@ge.com

#### Brazil

Tel: +55-11-2178-1749 Fax: +55-11-2178-1711 email: gemultilin@ge.com

#### Asia

Tel: +86-21-2401-3208 Fax: +86-21-5423-5080 email: gemultilin@ge.com

# Europe / Middle East / Africa

SCADA (100mA MAX)

Tel: +34-94-485-88-54 Fax: +34-94-485-88-35 email: gemultilin.euro@ge.com