

## **GE T&D India Limited**

(formerly Alstom T & D India Ltd.)

Financial results for the quarter ended on Jun 30, 2018 (unaudited)

July 27, 2018, Noida

# (gg)

### Disclaimer

This presentation has been prepared solely for the use at analyst/ investor presentation. By attending the meeting where this presentation is made, or by reading the presentation slides, you agree to be bound by the following limitations-

- The **forward-looking information and statements** can generally be identified by the fact that they do not relate only to historical or current facts. Forward-looking statements sometimes use terminology such as "targets", "believes", "expects", "aims", "assumes", "intends", "plans", "seeks", "will", "may", "anticipates", "would", "could", "continues", "estimate", "milestone" or other words of similar meaning and similar expressions or the negatives thereof. GE T&D India Limited cannot give assurance to the correctness of such information and statements.
- By their nature, forward-looking information and statements involve known and unknown risks, uncertainties and other important
  factors that could cause the actual results, performance or achievements of the Company to differ materially from any future results,
  performance or achievements that may be expressed or implied by the forward-looking information and statements in this
  presentation. Should one or more of these risks or uncertainties materialize, or should any underlying assumptions prove to be
  incorrect, the <u>Company's actual financial condition or results of operations could differ materially from that</u>
  or those described herein as anticipated, believed, estimated or expected
- Given the aforementioned uncertainties, prospective or present investors are cautioned **not to place undue reliance** on any of these forward looking statements
- **No part of this presentation**, nor the fact of its distribution, **should form the basis of**, or be relied on in connection with, **any contract or commitment or investments decision whatsoever**. Investor/prospective advisors must be sought on specific situation from well-informed legal, investment, tax, financial, and management professionals
- This presentation and its contents are confidential and must not be distributed, published or reproduced. **This presentation does**not constitute a recommendation regarding the securities of the Company.



GETDIL\_Q1 2019 Results July 27, 2018 2

### Execution

- Commissioned the first leg of the mega grid-stabilization project by handing over Wide Area
  Monitoring System (WAMS) solution to PGCIL for the Northern Grid (NR) in India. When fully
  commissioned, this new WAMS solution will be the world's largest comprised of 1,184 Phasor
  Measurement Units (PMU) and 34 Control centers across India, 350 substations in the national grid.
- Deployed the Sri Lanka's first centrally integrated control and load forecasting system in the state-of-art National System Control Center (NSCC) in Colombo, Sri Lanka in collaboration with Ceylon Electricity Board (CEB), President of Sri Lanka, Maithripala Srisena, personally inaugurated the NSCC facility in Colombo.
- Launched first-of-its-kind Advanced Distribution Management Solution (ADMS) in collaboration with Tata Power Delhi Distribution (Tata Power –DDL) to modernize Delhi's electric grid. The system is set to the benefit more than seven million people living in the North and West part of Indian Capital that observes peak load of more than 1,850 MW.
- Commissioned several other projects that include: 500 MVA transformer at 400 kV PGCIL Khammam, Warangal and Gooty substation, 100 & 200 MVA transformer at NMDC substation and 132 kV Switchyard in 40 MW Solar Powerplant for Essel at Badaun and Padampur.

#### execution excellence continues....

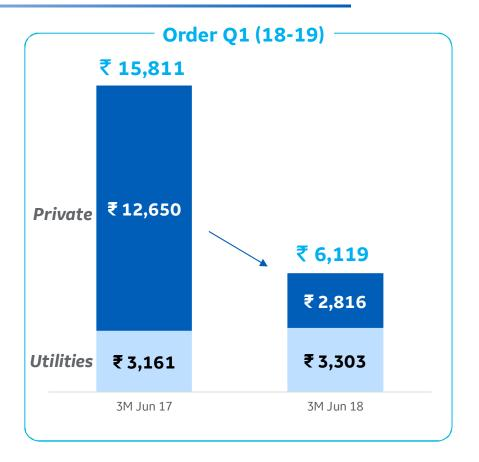


GETDIL\_Q1 2019 Results July 27, 2018 3

### Order intake

#### (Million ₹)

Segment	Q1 17-18	Q1 18-19
Utilities	3,161 20%	3,303 54%
<b>Private</b> (Includes Thermal)	12,650 80%	2,816 46%
Total	15,811	6,119

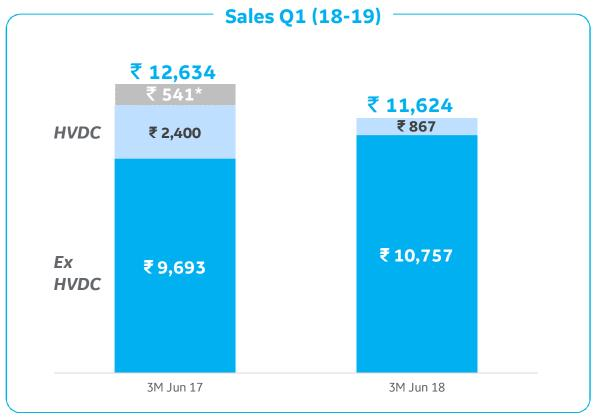


Lesser TBCB & Thermal Opportunity... Maintaining healthy backlog 65 BINR (1.5 years of sales)



### Sales Execution

#### (Million ₹)



<sup>\*</sup> excise duty

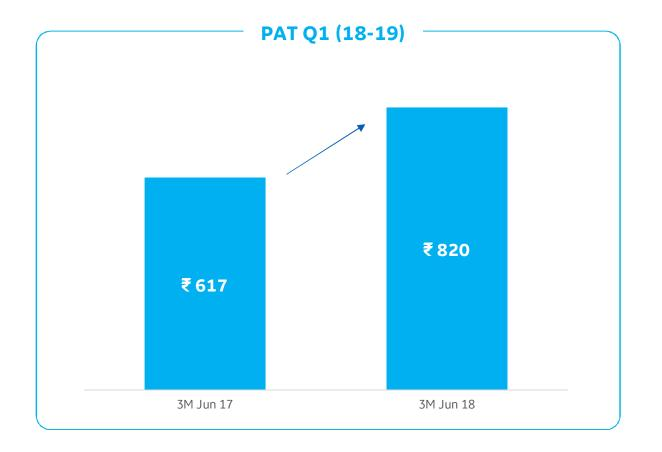
### ...revenue despite phase out of HVDC revenue



GETDIL\_Q1 2019 Results July 27, 2018 5

### Profit after tax

#### (Million ₹)



### ... Improved execution efficiencies



### Key Data: 1st Quarter FY 18-19

#### (Million ₹)

	Q1 18-19	Q1 17-18	Change $\triangle$
Sales Revenue	11,624	12,634	-8.0%
EBITDA % of sales	1,442	1,055	36.7%
	12.4%	8.3%	4.1 pts
Other Income	192	422	
Depreciation	(217)	(224)	
Operating Profit (EBIT) % of sales	1,417 12.2%	1,253 9.9%	2.3 pts
Profit after Tax	820	617	2.2 pts
% of sales	7.1%	4.9%	



GETDIL\_Q12019 Results

# Thank you

http://www.ge.com/in/ge-td-india-limited

Suneel Mishra **Investor Relations Officer** Email id - <a href="mailto:suneel.mishra@ge.com">suneel.mishra@ge.com</a>

