

# **GE T&D India Limited**

Financial results for the quarter ended Jun 2019

July 29, 2019

Confidential. Not to be copied, distributed, or reproduced without prior approval.

### Disclaimer

This presentation has been prepared solely for the use at analyst/ investor presentation. By attending the meeting where this presentation is made, or by reading the presentation slides, you agree to be bound by the following limitations-

- The **forward-looking information and statements** can generally be identified by the fact that they do not relate only to historical or current facts. Forward-looking statements sometimes use terminology such as "targets", "believes", "expects", "aims", "assumes", "intends", "plans", "seeks", "will", "may", "anticipates", "would", "could", "continues", "estimate", "milestone" or other words of similar meaning and similar expressions or the negatives thereof. GE T&D India Limited cannot give assurance to the correctness of such information and statements.
- By their nature, forward-looking information and statements involve known and unknown risks, uncertainties and other important factors that could cause
  the actual results, performance or achievements of the Company to differ materially from any future results, performance or achievements that may be
  expressed or implied by the forward-looking information and statements in this presentation. Should one or more of these risks or uncertainties
  materialize, or should any underlying assumptions prove to be incorrect, the <u>Company's actual financial condition or results of operations</u>
  could differ materially from that or those described herein as anticipated, believed, estimated or expected
- Given the aforementioned uncertainties, prospective or present investors are cautioned **not to place undue reliance** on any of these forward looking statements
- No part of this presentation, nor the fact of its distribution, should form the basis of, or be relied on in connection with, any contract or commitment or investments decision whatsoever. Investor/prospective advisors must be sought on specific situation from well-informed legal, investment, tax, financial, and management professionals
- This presentation and its contents are confidential and must not be distributed, published or reproduced. <u>This presentation does not constitute a</u> recommendation regarding the securities of the Company.



# Key Execution during 1st Quarter of 2019-20

Commissioned 220kV GIS in Wangtu for Himachal Pradesh Power Transmission Corporation

2x 234 MVA Single Phase HVDC Transformer charged in Bhadrawati, Maharashtra for PGCIL

Commissioned 50 MW Solar Power project for Azure Power in Bhadla, Rajasthan

220/33 kV Air Insulated Substation Commissioned for Surya Urja in Bhadla, Rajasthan

Commissioned 66/11kV Gas Insulated Substation in Bawana, Delhi for Tata Power Delhi Distribution Limited

#### ....Commissioned many important projects during the Quarter



# **Key Orders**

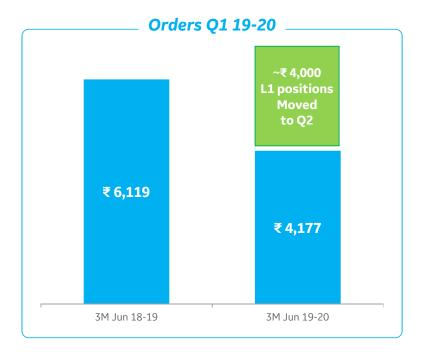
Customer	Project
PGCIL	400 kV converter transformers package in Vindyanchal, UP
PGCIL	Upgradation of 220 kV substation in Salakathi, Assam
L&T	220/33 kV Gas Insulated Substation (GIS) for Ranchi Smart City project
NALCO	Revamping of the existing rectifier control system of DC substation in Angul, Odisha

... Orders won despite less opportunities, tough market conditions and delay in contract award due to election Code of conduct



# Order Intake

(₹ in millions)

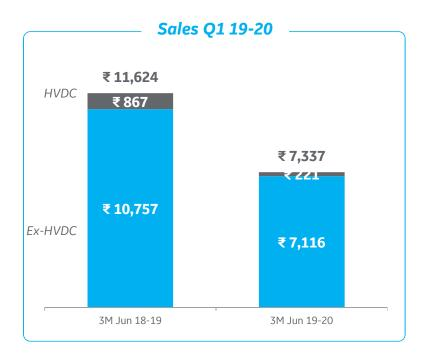


...4.2 Billion Order Won and in addition L1 Position worth 4.0 Billion; Order book stood at INR 59.3 billion (close to 1.5 years of annual revenue)



## Sales Execution

(₹ in millions)

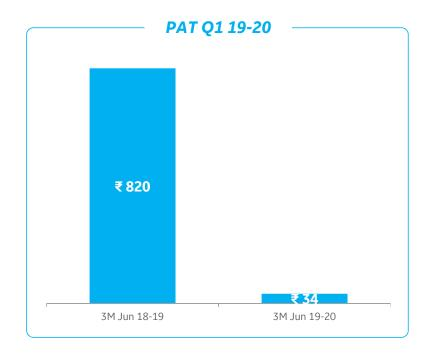


...Sales revenue impacted by declining HVDC & customer driven challenges



## Profit after tax

(₹ in millions)



#### ... Profit impacted by lower revenues

# Key Data: 1st quarter ended 30th Jun'2019

(₹ in millions)

<b>/</b>	Q1 2019-20	Q1 2018-19	Change
Sales Revenue	7,337	11,624	-37%
<b>Operating Profit</b> (EBIT) % of Sales	<b>223</b> 3.0%	<b>1,417</b> 12.2%	-9.2 pts
<b>Profit Before Tax</b> % of Sales	<b>60</b> 0.8%	<b>1,262</b> 10.9%	-10.1pts
<b>Profit After Tax</b> % of Sales	<b>34</b> 0.5%	<b>820</b> 7.1%	-6.6 pts



Suneel Mishra
Investor Relations Officer
Email id - <a href="mailto:suneel.mishra@ge.com">suneel.mishra@ge.com</a>
<a href="mailto:http://www.ge.com/in/ge-td-india-limited">http://www.ge.com/in/ge-td-india-limited</a>